Gillnet Mesh Selectivity for the Shovelnose Guitarfish (*Rhinobatos productus*) from Fishery-Dependent Data in the Artisanal Ray Fishery of the Gulf of California, Mexico

J. Fernando Márquez-Farias¹

Centro Regional de Investigación Pesquera de Guaymas, Instituto Nacional de la Pesca SAGARPA Calle 20 Sur No. 605. Col. Cantera, CP8 85400, Guaymas, Sonora, Mexico

Márquez-Farias, J. F. 2005. Gillnet Mesh Selectivity for the Shovelnose Guitarfish (*Rhinobatos productus*) from Fishery-Dependent Data in the Artisanal Ray Fishery of the Gulf of California, Mexico. J. Northw. Atl. Fish. Sci., 35: 443-452. doi:10.2960/J.v35.m505

Abstract

The Gulf of California supports the largest ray fishery in Mexico. Sonora is a major ray-fishing state, reporting 56% (live weight) of the Pacific Ocean rays production. Bottom-set gillnets are the principal fishing gear deployed in this artisanal fishery. In the absence of long-term monitoring and complex biological data for fishery stock assessment, an understanding of the selectivity properties of gillnets can provide a basis for implementation of a standard mesh-size as regulation tool for fishery management. Ideally, gillnet selectivity parameters are determined from fishing trials with several gillnets of a range of mesh-sizes constructed and used in a way to control for factors likely to affect the fishing power nets. In the absence of such experimental data, the present study uses available fishery-dependent monitoring data standardized to construct a data set that meets as near as possible the conditions met in a controlled experiment. A likelihood-based method was used to estimate the selectivity parameters for the shovelnose guitarfish (*Rhinobatos productus*) caught in the Gulf of California. The values of the selectivity parameters were $\theta_1 = 105.7$ and $\theta_2 = 21$ 741 for 3.5, 5, 6, 8, and 8.5 inch mesh sizes.

Key words: artisanal fisheries, elasmobranchs, gear selectivity, gillnet, rays, regulation

Introduction

The artisanal ray fishery in the Gulf of California operates in the coastal waters of the Mexican states of Sinaloa, Sonora, Baja California Norte and Baja California Sur (Fig. 1). Like other artisanal fisheries in Mexico, the ray fishery in Sonora is part of a multispecies fishery that is an important source of food and employment for fishing communities in the region. At least 21 species of rays are captured in the fishery depending on seasonal abundance of the key species. In 1999, the total catch of rays reported from Sonora was 2 757 tons (30% of ray catch of Mexico) (Anon., 2000).

During a 2-year elasmobranch survey undertaken in Sonora (1998–99), 45 species of elasmobranchs were recorded (Hueter *et al.*, 2000). Almost half of these were a diverse range of rays (9 sub-orders, 4 families, and 21 species). Most of the rays belonged to the sub-order Rhinobatoidae, family Rhinobatidae (46.9%, n = 95 346), with the shovelnose guitarfish (*Rhinobatos productus*) being the most abundant species by number (40.2%) (Márquez-Farias *et al.*, 1999).

In the Gulf of California, R. productus is an important by-catch species in the trawl shrimp fishery, which produces about half of Mexico's shrimp catch. Based on a 1:10 average shrimp to by-catch ratio (by mass), it is estimated that the shrimp fishery by-catch in 1996 was nearly 200 000 tons, including more than 100 fish species and 114 invertebrate species (García-Caudillo et al., 2000). An evaluation of the effectiveness of by-catch reduction devices (BRD) by the Instituto Nacional de la Pesca provided encouraging results. The mean exclusion rates for a number of species in the families Balistidae, Serranidae, Lutjanidae, Sciaenidae, Paralichthydae, Batrachoididae, Scorpaenidae, Synodontidae and Rhinobatidae were markedly reduced. R. productus had a mean exclusion rate of 37% (García-Caudillo et al., 2000). The high exploitation of ray stocks in the Gulf of California and the increasing need for regulation of the fishery has prompted the need to determine the selectivity properties of gillnets used in the artisanal ray fishery. Apart from the immediate need for gear regulation, knowledge of the selectivity properties is essential for future stock assessment.

The purpose of the present study is to estimate the gillnet mesh selectivity parameter values for *R. productus*

¹ Centro Regional de Investigación Pesquera de Mazatián, Instituto Nacional de la Pesca SAGARPA, Calzada Sábalo-Cerritos S/N, CP. 82010, Mazatlan, Sinaloa, Mexico

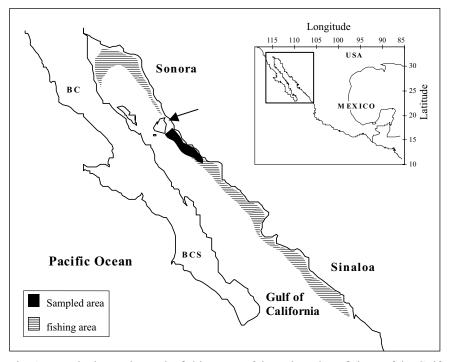


Fig. 1. Dashed area shows the fishing area of the artisanal ray fishery of the Gulf of California. Black shading is location where the analyzed data were collected. Arrow indicates Canal del Infiernillo (see text) located between main land and Isla Tiburón.

by adopting a model originally developed for analyzing experimental data for gummy shark (*Mustelus antarcti-cus*) in south-eastern Australia (Kirkwood and Walker, 1986). The present study uses available fishery-dependent data sets in a way to avoid departing from the assumptions underlying the experimental approach adopted for *M. antarcticus*.

Materials and Methods

Model for estimation of gillnet selectivity

The model developed by Kirkwood and Walker (1986) is a flexible, two-parameter model for determining relative selectivity that can account for varying amounts of right skew of data. The model is derived from the probability density function of a gamma distribution with parameters α and β and argument *x* and has the probability density

$$[x^{\alpha}exp(-x/\beta)/\Gamma(a+1)]/\beta^{(\alpha+1)}$$
(1)

with a single mode at $x = \alpha\beta$ and variance $(\alpha + 1)\beta^2$. In this expression, $\Gamma(.)$ is the standard gamma function.

Briefly summarizing Kirkwood and Walker (1986), m_i is mesh-size of gillnet i (i = 1, 2, ..., I); l_i is the midlength of length-class j (j = 1, 2, ..., J); n_{ij} is the number of fish of length-class j caught by net i; μ_j is the proportional number of fish in the sample of length-class j; S_{ij} is the mean relative selectivity of net i for fish of length-class j; and f_i is fishing power at the size of maximum selectivity, relative to the maximum power over all I nets. For suitably scaled μ_i ,

 $n_{ii} = f_i \mu_i S_{ii}$

where

$$\left(\sum_{i=1}^{l} n_{ij}\right)$$

(2)

$$\mu_{j} = \begin{pmatrix} \sum_{i=1}^{j} N_{ij} \\ \frac{1}{\sum_{i=1}^{j} S_{ij}} \end{pmatrix}$$
(3)

The selectivities S_{ij} , can be modeled by simple functions of m_i and l_j . The mode and variance of the probability density function are taken to be functions of m_i and l_j . For each gillnet *i* and length-class *j*, the catches n_{ij} are independent observations from a Poisson distribution with mean $\mu_j S_{ij}$. To model relative selectivity, S_{ij} with a maximum of one, is re-scaled so that the modal value is one. The functional form used to model the selectivities as a function of length, l_i , and mesh-size, m_i , is

$$\mathbf{S}_{ij} = \left(\frac{I_j}{\alpha_i \beta_i}\right)^{\alpha_i} \exp\left(\alpha_i - \frac{I_j}{\beta_i}\right) \tag{4}$$

where α_i and β_i are specified in terms of the mesh-size, m_i , and length-class, l_j , and the length at maximum selectivity for gillnet *i* is proportional to the mesh-size such that

$$\alpha_i \beta_i = \theta_1 m_i \tag{5}$$

and the variance (θ_2) is a constant over different gillnets. These assumptions lead to a quadratic equation for positive β_i such that

$$\beta_i = -0.5 \left[\theta_1 m_i - \left(\theta_1^2 m_i^2 + 4 \theta_2 \right)^{0.5} \right]$$
(6)

The log-likelihood for the data set is given by

$$L = \sum_{i=1}^{J} \sum_{j=1}^{J} \left[n_{ij} \ln \left(\mu_{j} S_{ij} \right) - \mu_{j} S_{ij} \right]$$
(7)

The likelihood function to estimate the values of θ_1 and θ_2 was maximized with the aid of the optimization function of the commercial software Microsoft Excel Ver 7.0.

The 95% confidence interval for each of θ_1 and θ_2 was estimated according to Venzon and Moolgavkar (1988). The confidence intervals are based on χ^2 distribution with *d* degrees of freedom. For a single parameter, the confidence bound is defined as all values of *b* that satisfy the equation

$$CI_{95\%} = 2\left[L\left(Y|p=b\right) - L(Y|p=b_{est}) = \chi^{2}_{1,1-\alpha}\right]$$
(8)

where L(Y|p=p) is the negative log-likelihood corresponding to the maximum likelihood estimates, $L(Y|p=p_{est})$ is the lowest negative log-likelihood possible when p is set to *p* (minimizing the negative of loglikelihood function subject to the constrains that p = p), and $\chi^2_{1,1-\alpha}$ is the value of the χ^2 distribution with 1 degree of freedom at confidence level $1-\alpha$.

Assumptions about the nets of different mesh-size were necessary to apply the model to fishery-dependent data. (1) The nets were set in the same general region. (2) The nets were cleared of catch each day to avoid loss of catch from predation. (3) The nets had comparable height, and the height of the nets were not affected by the catch; rays tend to be captured at the bottom of the nets because of their demersal habits. (4) The nets had similar length. (5) The nets had similar fishing times. (6) Targeting by fishers was independent of mesh-size. The essence of these assumptions is that fishing power is constant across nets of all mesh-sizes and that all nets are operating on the same population of fish.

Data collection

Data from the fishery for application in the model for estimating the selectivity parameters were collected during the period from May 1998 to November 1999 in the main elasmobranch fishing camps of Sonora (Fig. 1). Total length of *R. productus* was measured as the straightline distance from the tip of the snout to the distal end of the caudal fin. In addition, for a sample of animals, disc width was measured as the straight-line distance from the left margin of the disc (tip of the left pectoral fin) to the right margin of the disc (tip of the right pectoral fin). Details of fishing effort (soak time, depth and locality of fishing) and gear characteristics (mesh-size, length and height of each net) were obtained by interviewing fishers at the end of each fishing trip.

Mesh-size of the bottom-set gillnets deployed in the artisanal fishery ranged 3.5–10.0 inches. Only gillnets constructed from green or pink monofilament polyamide webbing of mesh size 3.5–8.5 inch were included in the analyses for the present study. Available data from 10 inch mesh size (commonly used for targeting large rays) were excluded from the analysis because they were constructed from multifilament webbing. Height of the nets varied slightly with mesh size. Length of the nets ranged 800–2 000 m, fishing period varied 12–36 hr, with 12 hr being the most common, and fishing depth varied 5–72 m (1–30 km from the fishing camps). The nets were set with an anchor-weight and buoy-line attached to each end.

Data analysis

The data available for analysis for mesh-sizes (3.5, 5, 6, 8 and 8.5 inches) were initially treated in two steps for each mesh-size separately. The first step was to weight up the sample length-frequency distribution expressed in 50 mm length-classes to the total number caught over all vessel-trips to produce a length-frequency distribution for the entire catch. The second step was to weight the length-frequency distribution for the entire catch by a standardization factor (SF) where SF =10/number of vessel trips. Differences in fishing power of gillnets are reduced by using a SF of the catch rate.

For each mesh-size separately, the frequency of total length measurements of sampled rays were tabulated within 50 mm length-classes and then weighted to the total number of landed rays. The weighted length-frequency distribution for the entire catch was further weighted by a SF to provide the number caught in each 50 mm length-class per 10 vessel-trips. For each mesh-size, SF = 10

vessel-trips/total number of vessel trips. This provided the number of sharks per 10 vessel-trips within each 50 mm length-class standardized across all mesh-sizes. The standardized data for *R. productus* was then analyzed to estimate the selectivity parameters θ_1 and θ_2 .

Results

Rhinobatos productus provided 75.8% of the catch by number for the period considered by the present study. A catch of 4 510 animals of this species was recorded from 474 vessel-trips, of which 598 animals were measured. The 6 inch mesh-size, which was used during 35.7% of the vessel-trips in which rays were landed, caught 54.1% of the number of *R. productus* included in the analysis. The number of *R. productus* sampled in each 50 mm length-class and the computed SF are presented in Table 1. Catches were comparable between the mesh sizes, with the exception of the 3.5-inch mesh-size, which had the lowest catch (Table 2).

The assumption that total length (TL) at maximum selectivity is proportional to the mesh size is validated by the strong linear relationship between disc width (DW) and TL for the two sexes combined as $DW = 2.7577 \times TL + 4.3582$ ($r^2 = 0.962$, n = 232). The implicit assumption here being that DW determines how effectively a ray is enmeshed.

TABLE 1. Number of rays measured and counted, number of vessels trip counted and calculated standardization factor (SF) for each mesh-size

Number measured for each mesh-size (inches				es)		
Variable	3.5	5.0	6.0	8.0	8.5	Total
Rays measured	35	99	189	129	146	598
Rays counted	90	1 061	2 4 4 2	330	587	4 510
Successful vessel-trips taking any species of ray ¹	13	37	132	169	123	474
Standardization factor ² (Number of rays per 10 vessel-trips)	1.98	2.90	0.98	0.15	0.33	6.33

¹ Zero catch not included

² Number measured/Number of vessel trips.

TABLE 2.	Number of Rhinobatos productus measured in each 50 mm
	length-class for each gillnet mesh-size used in the artisanal
	ray fishery of Sonora. SF = Standardization factor.

Length-class		Me	sh-size (inches)		
(mm)	3.5	5	6	8	8.5	Total
250-299	1					1
300-349	3					3
350-399						
400-449	3	4	1	1	1	10
450-499	11	3	5	3	2	24
500-549	10	24	29	21	20	104
550-599	4	50	44	22	23	143
600-649	1	17	40	21	27	106
650-699		1	33	15	24	73
700-749			10	8	16	34
750-799			14	22	15	51
800-849	2		9	7	14	32
850-899			4	9	3	16
900–949					1	1
Total	35	99	189	129	146	598
SF	1.98	2.90	0.98	0.15	0.33	

The length-frequency distribution obtained for each mesh-size could be influenced by the spatial and temporal distribution of rays. As noted by Kirkwood and Walker (1986), aggregation of fish by size-class has implications for the assumption that individual catches are independently Poisson-distributed. Aggregation might account for the peak observed in the length-frequency distribution for 8-inch mesh-size (Fig. 2). This observation is consistent

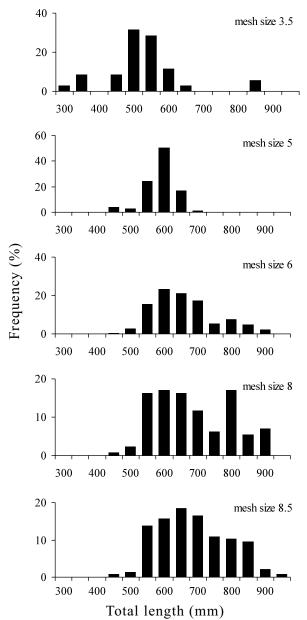


Fig. 2. Total length-frequency distribution (%) for *R. productus* caught in the artisanal ray fishery of Sonora for gillnets with 3.5, 5, 6, 8 and 8.5 inch mesh-size.

with the assumption adopted by those authors that the selectivity function follows the gamma distribution to account for the tendency of large individuals to be entangled. Table 3 shows the number of rays per 10 vessel-trips within 50-mm length-classes for each mesh-size.

The estimated values with 95% confidence range (CI) of the selectivity parameters were $\theta_1 = 105.7$ (CI = 103–107), $\theta_2 = 21$ 741 (CI = 19 900–25 200). The residuals indicate variable fit performance for the various mesh-sizes and length-classes (Fig. 3). The plots of normalized residuals show that the data fit better for the 5, 6 and 8 inch mesh-sizes than for the 3.5 and 8.5 inch mesh-sizes. A family of curves represents the estimated relative selectivity of commercial gillnets (Fig. 4). As expected the size of maximum selectivity (~1.0) increases with mesh-size.

Discussion

Few selectivity estimates have been made for elasmobranchs and those that have all been made were for sharks (Kirkwood and Walker, 1986; McLoughlin and Stevens, 1994; Walker, 1997; Simpfendorfer and Unsworth, 1998; Carlson and Cortés, 2003). These studies were all based on experimental research closely matching the standard gears used in the respective fisheries.

Sonora's artisanal elasmobranch fisheries are typically based on multispecies assemblages, they lack adequate

TABLE 3. Number of *Rhinobatos productus* captured per10 vessel-trips in each 50 mm length-classes for
each mesh-size.

Length-class	5	Mesh	-size (in	ches)		
(mm)	3.5	5	6	8	8.5	Total
250-299	2.0					2.0
300-349	5.9					5.9
350-399						
400-449	5.9	11.6	1.0	0.2	0.3	19.0
450-499	21.8	8.7	4.9	0.5	0.7	36.4
500-549	19.8	69.5	28.4	3.2	6.5	127.4
550-599	7.9	144.8	43.1	3.3	7.5	206.7
600–649	2.0	49.2	39.2	3.2	8.8	102.4
650–699		2.9	32.3	2.3	7.8	45.3
700–749			9.8	1.2	5.2	16.2
750–799			13.7	3.3	4.9	21.9
800-849	4.0		8.8	1.1	4.6	18.4
850-899			3.9	1.4	1.0	6.3
900–949					0.3	0.3

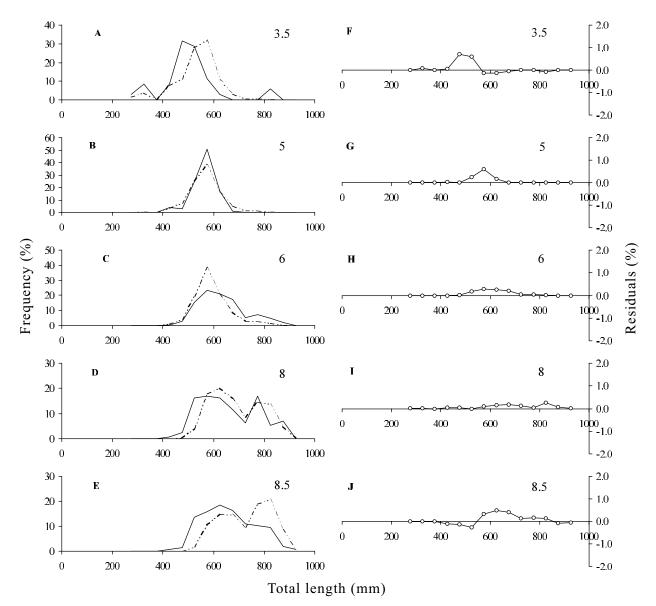


Fig. 3. Observed *versus* predicted length-frequency distribution resulting from the fitted model (A–E) and normalized (%) residuals of the log-likelihood by total length (F–J).

fisheries research and monitoring, and, until recently, they have received low research priority. For such fisheries, selectivity estimation can be undertaken by regular sampling of landings in coastal fishing camps. Analysis of data derived directly from the landing place creates uncertainty, because discarding at sea is a potential source of bias. In general, small animals are more likely than large animals to be discarded at sea and resulting in an under representation of the frequency of small size-classes, but this is considered negligible for *R. productus*. In the present study, selectivity was defined in terms of those animals actually encountering the net, rather than in terms of the whole population as considered by Kirkwood and Walker (1986). As these authors pointed out, there is a higher availability of the population in time and space to the fishing gear used in the actual fishery compared with that during a short-term experiment. When analysis is based on data derived from experimental gillnetting or from on-board monitoring of fishing activities, it is possible to discriminate between those animals

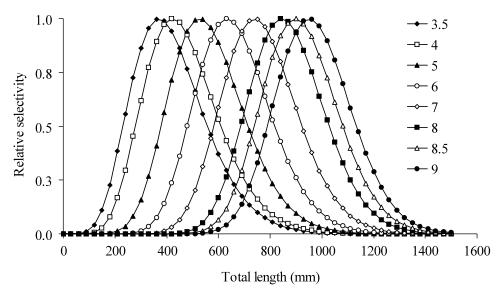


Fig. 4. Family of curves of relative selectivity applying the Kirkwood and Walker (1986) model to *R. productus* taken in the artisanal ray fishery of Sonora.

enmeshed and those entangled (McLoughlin and Stevens, 1994; Simpfendorfer and Unsworth, 1998). In the present study, it was accepted that the catch of *R. productus* in commercial fisheries includes randomly entangled large animals in addition to the enmeshed animals (McLoughlin and Stevens, 1994).

Several factors might have contributed to catch efficiency by size of animal to cause some departure from the model assumption of similar fishing power of nets across all mesh-sizes. 1) Morphology of R. productus with its pointed-shape of head with large pliable pectoral fins affects escapement. For example, when animals encounter the net, small individuals are more likely to escape than large animals because the margins on both sides of their disc bend. In large animals, although the pectoral fins bend, the body does not readily penetrate through the meshes. 2) Seasonal migration from shallow to deep waters for reproductive purposes and aggregation by sex and size (personal observation) could cause potential biases in the analyses. 3) Oceanographic currents sometimes drag the nets and, depending on current strength, can distort the shape of the meshes and hence affect the effective mesh-size. This is particularly true for the fishing ground located close to Canal del Infiernillo (Little Hell Channel) between Isla Tiburón (Shark Island) and the mainland, where the water currents are particularly strong at times (Fig. 1). 4) The technical properties of the net can vary when fishers modify their gear to specifically target valuable fish such as flounder by attaching suspenders in different sections of the gear. This modification results in the net being moved by the water current and the formation of bags where animals can be more easily entangled.

Another factor that could affect the values of the selectivity parameter estimates is that trips with zero catches were not sampled. This bias is negligible for the present-study because landings with zero catch of elasmobranch animals are rare. Gear saturation could affect the results, but this effect is also considered negligible for the present study.

The effect of the size-class interval on the parameter estimates was explored. Increasing the length-class interval from 20 to 100 mm in steps of 10 mm produced a mean value of $\theta_1 = 105.73$ (min = 105.54, max = 106.31, ± 0.16 , $\alpha = 0.05$) and of $\theta_2 = 22069$ (min = 21387, max = 23 883, \pm 507, α = 0.05). As expected, the likelihood resulting from this manipulation increased exponentially as the intervals increased. The range of these possible input values to estimate the selectivity parameters is especially relevant for future parameter estimates, particularly as optimizing techniques are highly dependent on good starting values. Previous estimates of the parameter could help to define prior probabilities of the parameter in a Bayesian framework (Gelman et al., 1995) taking advantage of the convenient model-induced likelihood methods as the one used here (Millar, 2000). The reasoning behind the Bayesian approach is, however, beyond the scope of the present study.

Species	$\Theta_{_{\rm I}}$	θ_2	Mesh-size (inches)	Condition	Location	Source
Mustelus antarcticus	184.3	29 739	4, 5, 6, 7, 8, 9	Experimental	Southern Australia	Kirkwood and Walker (1986)
Carcharhinus tilstoni	131.6	63 981	4, 6, 8, 10	Experimental	Northern Australia	McLoughlin and Stevens (1994)
C. sorrah	124.3	33 809	4, 6, 8, 10	Experimental	Northern Australia	McLoughlin and Stevens (1994)
Galeorhinus galeus	188.3	55 920	6, 7, 8, 9	Experimental	Southern Australia	Walker (1997)
C. obscurus	130.1	29 237	5, 6, 6.5, 7, 8, 8.5	Experimental	Western Australia	Simpfendorfer and Unsworth (1998)
Furgaleus macki	173.7	26415	5, 6, 6.5, 7, 8, 8.5	Experimental	Western Australia	Simpfendorfer and Unsworth (1998)
Rhizoprionodon terraenovae	211.9	166598	3.5, 4.4.5, 5, 5.5, 8	Experimental	Northeastern US	Carlson and Cortés
Sphyrna tiburo	131.7	27 259	3.5, 4, 4.5, 5, 5.5, 8	Experimental	Northeastern US	Carlson and Cortés
C. acrontus	140.6	31 569	3.5, 4, 4.5, 5, 5.5, 8	Experimental	Northeastern US	Carlson and Cortés
C. isodon	141.3	189 873	3.4, 4, 4.5, 5, 5.5, 8	Experimental	Northeastern US	Carlson and Cortés
Rhinobatos productus	105.7	21 741	3, 5, 6, 8, 8.5	Fishery-dependent	Gulf of California, México	Present study

34. Selectivity parameters using the Kirkwood and Walker (1986) method for several species of elasmobranchs compared with values derived in present study for	Rhinobatos productus from the Gulf of California, Mexico. Mesh-size is referred as those used in the analyses.
TABLE	

It is difficult to compare the results from the present study with published values of θ_1 and θ_2 because there have been no previous attempts to estimate selectivity parameters for rays. The estimates of selectivity parameters derived in present study are out of the range of values derived for other elasmobranchs (Table 4). Walker et al. (1998) observed that small sharks swim through gillnets and they become increasingly vulnerable to capture as they grow until they reach a size of maximum selectivity, after which size they become progressively less vulnerable. This is true for fusiform-shaped organisms such as Mustelus antarcticus, but less evident for dorsoventrally flattened species such as R. productus, R. glaucostigma, Zapterix exasperata and Narcine entemedor, which are harvested in the artisanal ray fishery in the Gulf of California. Among these dorsoventrally flattened species, fitting the selectivity model to a gamma distribution is considered acceptable for species like Rhinobatos sp. and Narcine sp; it would be valuable to test the model's performance in species such as Dasyatis brevis. The rounded shape of this ray is likely to produce particularly wide selectivity curves (i.e. high θ_2 values).

Estimation of selectivity parameters when data on reproduction are available is essential to assess vulnerability to capture at each life history stage for harvested species. The studies available on the demography of elasmobranchs assume fishing mortality to be constant with age and to be knife-edge between pre-recruit and recruited animals. This is because of the lack of selectivity estimates for the associated fisheries (Cailliet, 1992; Cortés, 1998; Sminkey and Musick, 1996). Au and Smith (1997) developed a demographic method for estimating the productivity of sharks and recognized the need for specifying the mortality schedule affecting the age structure of a population affected by highly selective gears. Consideration of the effect of gear selectivity when estimating demographic parameters may reveal a greater resilience of some elasmobranch species than previously thought. Walker (1998) noted that demographic characteristics of the gummy shark, which incorporated the effect of gillnet selectivities and natural mortality across age-classes, provided a more optimistic prognosis of the stock than previous assessments that had not included gear selectivity.

The length-based, highly selective nature of gillnets suggests that care must be taken when interpreting catch data (Kirkwood and Walker, 1986). Of particular importance is the identification of factors influencing the catch process for fishery dependent analyses. Most of the factors listed above are applicable to other artisanal fisheries and should be considered when fitting the model to the data. The results from the present study will become more relevant for regulation of the ray fishery of the Gulf of California when their reproduction is better understood.

Acknowledgements

Several people are thanked for their contributions. Rachael Bathgate is thanked for her assistance in translating an early draft of the manuscript. Miguel Cisneros is thanked for his comments on an early draft of the manuscript. Terry Walker is thanked for his advice on the method used. Collin Simpfendorfer is thanked for comments on earlier results and Enric Cortés for discussions on the confidence interval estimation. Thanks are also given to Phillip Sanchez and Altagracia Landa for their assistance in field, as well as Tad Pfister from the Prescott Marine Station (University of Arizona) and the CICTUS (University of Sonora) for their help in the logistics. The referees are thanked for their comments. The present study was partially supported by each of the Lucile and Packard Foundation and Instituto Nacional de la Pesca of Mexico.

References

ANON. 2000. Anuario Estadístico de Pesca. SEMARNAP.

- AU, D. W., and S. E. SMITH. 1997. A demographic method with population density compensation for estimating productivity and yield per recruit of the leopard shark (*Triakis* semifasciata). Can. J. Fish. Aquat. Sci., 49: 633–678.
- CAILLIET, G. M. 1992. Demography of the central California population of the Leopard shark (*Triakis semifasciata*). *Aust. J. Mar. Freshw. Res.*, **43**: 183–193.
- CARLSON, K. J., and E. CORTÉS. (2003). Gillnet selectivity of small coastal sharks off the southeastern United States. *Fish. Res.*, **60**: 405–414.
- CORTÉS, E. 1998. Demographic analysis as an aid in shark stock assessment and management. *Fish Res.*, **39**: 199–208.
- GARCÍA-CAUDILLO, J. M., M. A. CISNEROS-MATA, and A. BALMORI-RAMÍREZ. 2000. Performance of a bycatch reduction device in the shrimp fishery of the Gulf of California, México. *Biol. Conserv.*, **92**: 199–205.
- GELMAN, A., J. B., CARLIN, H. S. STERN, and D. B. RUBIN. 1995. Bayesian Data Analysis. Chapman & Hall. London. 526 p.
- HUETER, R. E., G. M. CAILLIET, J. F. MÁRQUEZ-FARIAS, J. L. CASTILLO-GÉNIZ, and C. J. VILLAVICENCIO-GARAYZAR. 2000. Artisanal fisheries for elasmobranchs in the Gulf of California: a multi-institutional project. American Elasmobranch Society. American Fisheries Society. 14–20 June 2000. La Paz, BCS (abstract).
- KIRKWOOD G. P., and T. I. WALKER. 1986. Gill net mesh selectivities for gummy shark, *Mustelus antarcticus* Günter, taken in south-eastern Australian waters. *Aust. J. Mar. Freshw. Res.*, 37: 689–697.

- MÁRQUEZ-FARIAS, J. F., J. TYMINSKI, R. E. HUETER, J. L. CASTILLO-GÉNIZ, and C. MURILLO-PÉREZ. 1999. Diversidad de elasmobranquios en Sonora estimado de una prospecci–n de la pesquería artesanal. Memorias I Simposium Internacional sobre el Mar de Cortés. 25–28 Mayo 1999. DICTUS. Hermosillo, Sonora, México (abstract in spanish).
- MCLOUGHLIN K. J., and J. D. STEVENS. 1994. Gill net mesh selectivities for two species of commercial Carcharhinid sharks taken in Northern Australia. *Aust. J. Mar. Freshw. Res.*, 45: 521–534.
- MILLAR, R. B. 2000. Untangling the confusion surrounding the estimation of gillnet selectivity. *Can. J. Fish. Aquat. Sci.*, 55: 1328–1337.
- SIMPFENDORFER, C., and P. UNSWORTH. 1998. Gill net mesh selectivity of dusky sharks (*Carcharhinus obscurus*) and whiskery sharks (*Furgaleus macki*) from south-western

Australia. Mar. Freshw. Res., 49: 713-718.

- SMINKEY, T. R., and J. A. MUSICK. 1996. Demographic analysis of the sandbar shark, *Carcharhinus plumbeus*, in the western North Atlantic. *Fish. Bull.*, 94: 341–347.
- VENZON, D. J., and S. H. MOOLGAVKAR. 1988. A method for computing profile-likelihood-based confidence intervals. *Appl. Stat.*, **37**: 87–94.
- WALKER, T. I., B. L. TAYLOR, R. J. HUDSON, and J. P. COT-TIER. 1998. The phenomenon of apparent change of growth rate in gummy shark (*Mustelus antarcticus*) harvested off Southern Australia. *Fish. Res.*, **39**: 139–163.
- WALKER, T. I. 1997. School shark 1996, Stock Assessment Report, Southern Shark Fishery Assessment Group. (Australian Fisheries Management Authority: Canberra), 45 p.
 - 1998. Can shark resources be harvested sustainably? A question revisited with a review of sharks fisheries. *Mar. Freshw. Res.*, **49**: 553–572.